COMEUP

Easylift Hoist Model: *EL-1000*

PN:360010 220V

Introduction

| Feature | |
|------------------|---|
| Lifting Load: | 1,000 kg |
| Max.Con Lifting: | 15M |
| Lifting speed: | 2.4 m/min |
| Motor output: | 800w x 5.8A |
| Brake: | brakes for mechanical ratchet pawls and motor dynamic brake |
| Control: | Pendant switch powers the hoist |

Unpacking

| Hoist assembly | 1pc |
|---|-----|
| Wire rope 6.3 mm x 15 m,A7×19 | 1pc |
| Power lead 1.5 mm² x 3C x 3 m and plug | 1рс |
| Pendant switch PB-417 w/cord 1.25 mm ² x 5C x 10 m | 1рс |

Read this manual carefully

You should carefully read and understand this manual before operating it. Careless hoist operation may result in personal injury hazards or property damage.

► Information requesting or parts ordering

Please specify the followings information:

Hoist PN

- Quantity for each part
- · Serial number · Replacement part number

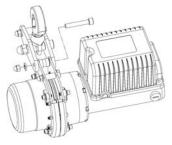
· Part description

Installation

Before using the hoist, make sure all electrical components have no corrosion or damaged; the environment should be clear and dry.

Swivel hoist hook

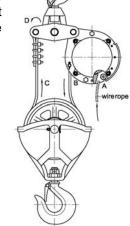
- 1. Place the hook into sleeve B and install it in the center of motor support rack and gear support rack.
- 2. Insert M10×60L screw, M10 spring washer through the sleeve B, and fasten with M10 hex cap nut.



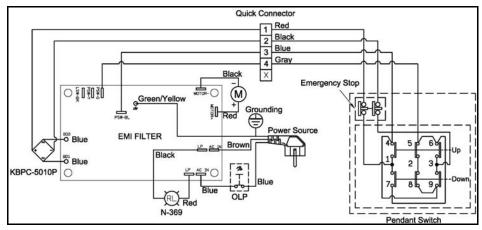
► Wire rope

1.Insert the wire rope from point A, along with drum, exit from point B and insert the wire rope into pulley and exit from point C, going through point D, and finally fixed the wire rope with wire rope clamp.

2. Wire rope clamp need to be fastened tightly.



► Wiring Diagram



<u>Warning</u>

• The winch is not intended to be used in any manner for the movement or lifting of personnel.

Part List

| Item No. | Description | Part No. | Qty |
|----------|--|----------|-----|
| 1 | Motor kit | 883699 | 1 |
| 2 | Motor support rack kit | 883761 | 1 |
| 3 | Brake base kit | 883647 | 1 |
| 4 | Brake kit | 883648 | 1 |
| 5 | Ratchet stopper kit | 883649 | 1 |
| 6 | Motor fix plate kit | 883650 | 1 |
| 7 | Drum kit | 883651 | 1 |
| 8 | Swivel hoist hook | 883652 | 1 |
| 9 | Tie bar kit A | 883653 | 1 |
| 10 | Tie bar kit B | 883701 | 1 |
| 11 | Head pin | 883655 | 1 |
| 12 | Wheel kit | 883656 | 1 |
| 13 | Guide block kit | 883657 | 1 |
| 14 | Gearbox fix plate kit | 883658 | 1 |
| 15 | 1 st shaft | 883659 | 1 |
| 16 | 3 rd stage carrier | 883660 | 1 |
| 17 | 2 nd stage carrier | 883661 | 1 |
| 18 | 1 st stage carrier | 883662 | 1 |
| 19 | 1 st pinion kit | 883663 | 1 |
| 20 | Gear box kit | 883762 | 1 |
| 21 | Tie bar kit | 883690 | 1 |
| 22 | clevis hook | 883706 | 1 |
| 23 | Lower plate | 880536 | 1 |
| 24 | Control panel w/lead 3 round pins plug | 883703 | 1 |
| 25 | Terminal upper cover kit | 882415 | 1 |
| 26 | Remote control,PB-417 | 883140 | 1 |
| 27 | Wire rope | 883704 | 1 |
| 28 | wire rope clip | 883705 | 1 |

Hoist Assembly

